

Figure F-6: Main Screen

Main

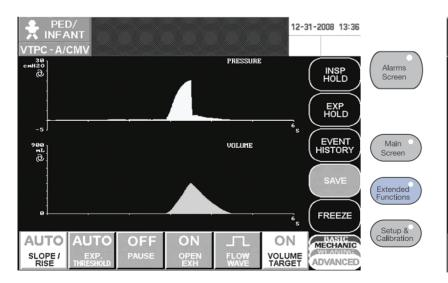


Figure F-7: Extended Functions Screen

Ext. Functions Quick Setup

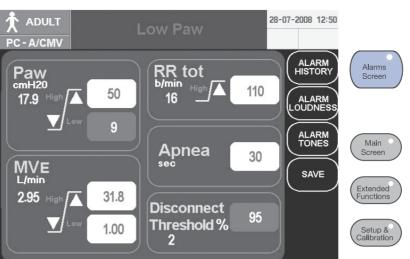


Figure F-8: Alarms Screen

Alarms

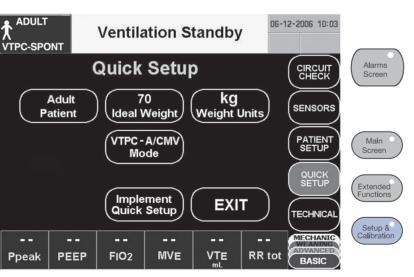
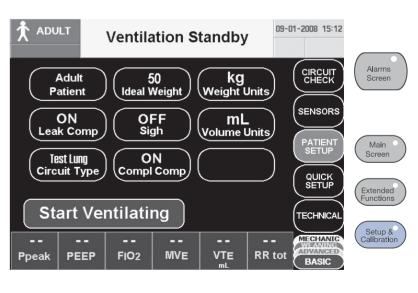


Figure F-9: Quick Setup Screen (Not available S model)

28-N2-2008 N4:NE **ADULT** VC - A/CMV Newport Regional Alarms Screen Settinas Comm Protocol Display Brightness **Event History Screen Files** SENSORS dd-mm-yyyy PATIENT SETUP **Date Format** Hour (hh) Minute (mm) Main Screen 2008 Year (уууу) Month (mm) Extended Functions MECHANIC WEANING ADVANCED Setup & Calibration 27.5 5.65 FIO₂ RR tot MVE VTE PEEP Ppeak

Figure F-10: Technical Screen

Technical



Patient Setup